





ASPHER Report: COVID-19 Situation Reporting across Europe

Week of October 10th, 2022

Authors: Rok Hrzic^{1,2,3}, Nadav Davidovitch^{3,4*}

¹ Maastricht University, the Netherlands

- ² ASPHER Young Professional
- ³ ASPHER COVID-19 Task Force
- ⁴Ben-Gurion University of the Negev, Israel

Corresponding Author: nadavd@bgu.ac.il

This is ASPHER's weekly surveillance report. We hope it is complementary to other resources such as ECDC and Our World in Data, where the reader can go for more detailed information. Please give us your feedback: is the presentation helpful to you and your colleagues? What other information would you like to see init?

Key messages

- The <u>WHO weekly epidemiological update</u> highlights that the global number of new weekly COVID-19 cases and deaths both continued their decline.
- The <u>ECDC country overview report</u> highlights a continued increase in COVID-19 incidence rate driven by recent increases in 19 countries. The death rate continued to decline. Rates of hospital or ICU indicators have increased with 15 countries reporting increases in at least one indicator (12 last week).

Selected recent COVID-19 publications

Ali, S. T., Lau, Y. C., Shan, S., Ryu, S., Du, Z., Wang, L., Xu, X.-K., Chen, D., Xiong, J., Tae, J., Tsang, T. K., Wu, P., Lau, E. H. Y., & Cowling, B. J. (2022). Prediction of upcoming global infection burden of influenza seasons after relaxation of public health and social measures during the COVID-19 pandemic: a modelling study. In The Lancet Global Health (Vol. 10, Issue 11, pp. e1612–e1622). Elsevier BV. https://doi.org/10.1016/s2214-109x(22)00358-8

• The results suggest the potential for substantial increases in infection burden in upcoming influenza seasons across the globe. Strengthening influenza vaccination programmes is the best preventive measure to reduce the effect of influenza virus infections in the community.

Adams, K., Rhoads, J. P., Surie, D., Gaglani, M., Ginde, A. A., McNeal, T., Talbot, H. K., Casey, J. D., Zepeski, A., Shapiro, N. I., Gibbs, K. W., Files, D. C., Hager, D. N., Frosch, A. E., Exline, M. C., Mohamed, A., Johnson, N. J., Steingrub, J. S., Peltan, I. D., ... Self, W. H. (2022). Vaccine effectiveness of primary series and booster doses against covid-19 associated hospital admissions in the United States: living test negative design study. In BMJ (p. e072065). BMJ. <u>https://doi.org/10.1136/bmj-2022-072065</u>

• During the first six months of 2022 in the US, booster doses of a covid-19 vaccine provided additional benefit beyond a primary vaccine series alone for preventing hospital admissions with omicron related covid-19.

ASPHER statement on the pandemic

ASPHER is concerned about talk of the 'end of the pandemic'. *Pandemic* is not defined by politicians, or by journalists. The *pandemic* is defined by the World Health Organisation, under strict decision-making process and not as mere opinion. A pandemic is "an epidemic occurring worldwide, or over a very wide area, crossing international boundaries and usually affecting a large number of people". We are still in the midst of the pandemic.

We are concerned with the rapid dismantling of non-pharmaceutical interventions against COVID-19 across Europe. In a recent opinion paper, we advocate for European governments' continued recommendation for the use of face masks in high traffic public areas like public transport. The reality remains that the future evolution of the pandemic is highly uncertain. Primary health care and social care provision across Europe are not yet restored to pre-pandemic levels due to the burden of ever new variants of the virus. Occupational health services are non-existent in many parts of Europe and therefore unable to address mass sickness absence or support workers in key industries suffering burnout. We urge governments to invest in additional measures to support primary care, social care, and occupational health. Protection of our key service workers is a central concern. We will not come out of the pandemic until we seriously address the problem globally. We need global solidarity, commitment to international preparedness and increased global production of vaccines.

ASPHER supports the <u>VACCINE-plus approach</u> to pandemic control; or what we have called <u>'COVID-DO_IT_ALL'</u>. We recognize the importance of following <u>non-pharmacological interventions</u> as well as achieving a high level of vaccine uptake. Vaccine hesitancy still needs to be understood and addressed especially in Eastern parts of Europe. We need to protect frontline services, protect children, and protect vulnerable people. Current political moves in Europe are adding to the likelihood of increased transmission, creating more pressures on services, more likelihood of additional sickness absence, economic damage, and social disruption. The mindset of the 'pandemic is over' will have the dangerous impact of prolonging it.

WHO Europe region	Daily newly confirmed COVID- 19 deaths/million people	30-day trend in deaths	Weekly hospital admissions/million	30-day trend in weekly hospital admissions
Iceland	13.12	المب	24.40	L
Monaco	7.79	L. M. LANGER		
Finland	4.34	1 milli		
San Marino	4.23	L.M.		
Czechia	2.30	Mm	152.13	MM
Estonia	2.26	\mathcal{M}_{+}	147.36	M
Belarus	2.09	mun		
Croatia	1.97	M	127.84	M
Andorra	1.81			
Denmark	1.54	MA	107.96	M
Greece	1.54	JMM	100.58	MM
Austria	1.44	Am		
Germany	1.25	Mm.	153.16	NMW
Slovenia	1.21	Am	66.86	J.M.
Serbia	1.19	M		
Hungary	1.07	M		
Italy	0.95	Mm	32.78	UMM
Luxembourg	0.89	Min	36.24	Mure
Lithuania	0.87	M.		

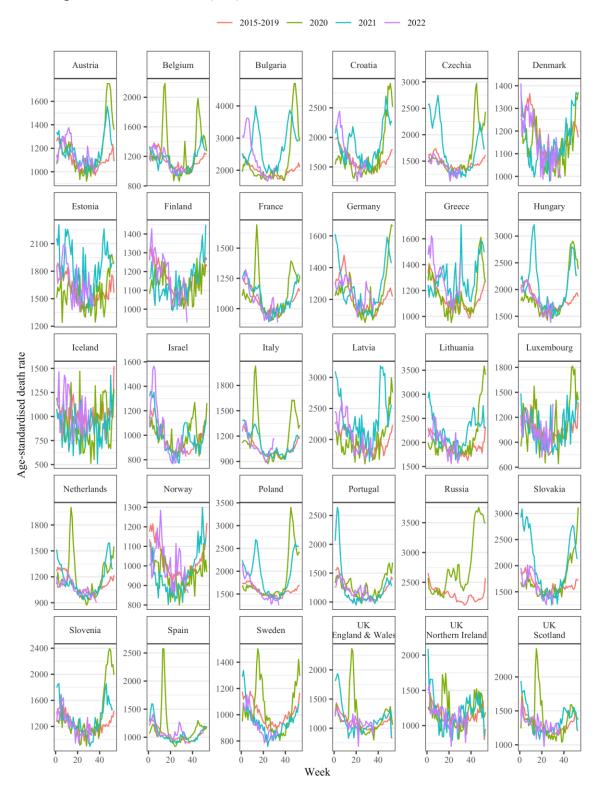
Rolling average of latest COVID-19 death and hospitalization rates in the countries of the WHO-Europe region (<u>Source: Our World in Data</u>).

WHO Europe region	Daily newly confirmed COVID- 19 deaths/million people	30-day trend in deaths	Weekly hospital admissions/million	30-day trend in weekly hospital admissions
Spain	0.87	Mur	55.68	Mur
Cyprus	0.80	MM		
Bosnia and Herzegovina	0.74	MM		
France	0.74	Imm	110.23	MM
Russia	0.72	~~~	91.09	VM./w
Belgium	0.69	Um	67.09	Urmi
Sweden	0.67	Min		
Bulgaria	0.64	MA		
Poland	0.63	MA		
North Macedonia	0.61	MM		
Portugal	0.60	. L.m		
Ioldova	0.56	Mh		
Aalta	0.54	MM	9.69	Mull
llovakia	0.52	M		
reland	0.49	Ulum	72.51	MM
Armenia	0.46	ML		
Georgia	0.42	_MM_		
Netherlands	0.32	Inn	59.08	MM
Romania	0.32	mh		
Iontenegro	0.23	MM		

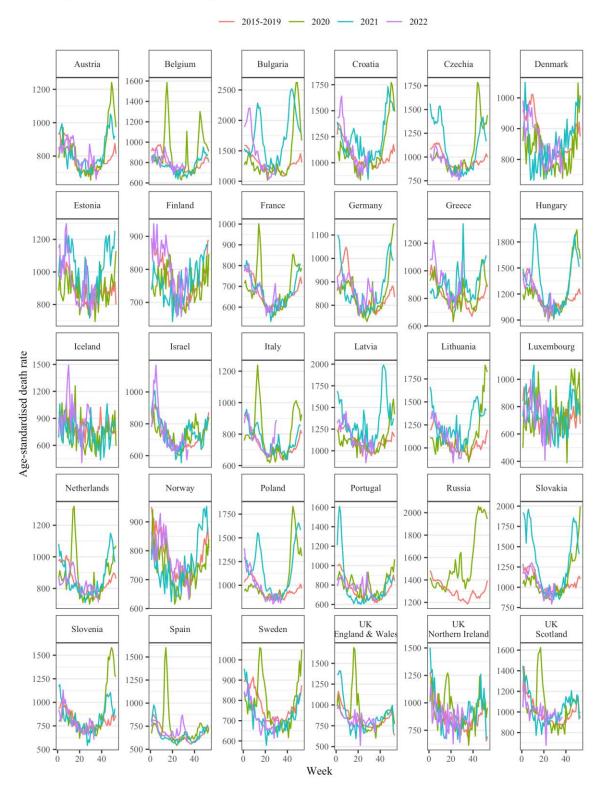
WHO Europe region	Daily newly confirmed COVID- 19 deaths/million people	30-day trend in deaths	Weekly hospital admissions/million	30-day trend in weekly hospital admissions
Switzerland	0.16	Mm	27.96	Nurh
Azerbaijan	0.14	MM		
Turkey	0.11	MM		
Kosovo	0.08	Ml		
Israel	0.06	Mile	17.65	mh
Albania	0.05	Mm		
Ukraine	0.04	M		
United Kingdom	0.03	Mm	58.66	Mm
Kyrgyzstan	0.02			
Kazakhstan	0.01	uhh		
Tajikistan	0.01			
Uzbekistan	0.01	N An		

The age-standardised all-cause death rates in 2020, 2021 and 2022, and the 2015-2019 average by week and sex in selected countries of the WHO-Europe (<u>Source: Human Mortality Database</u>).

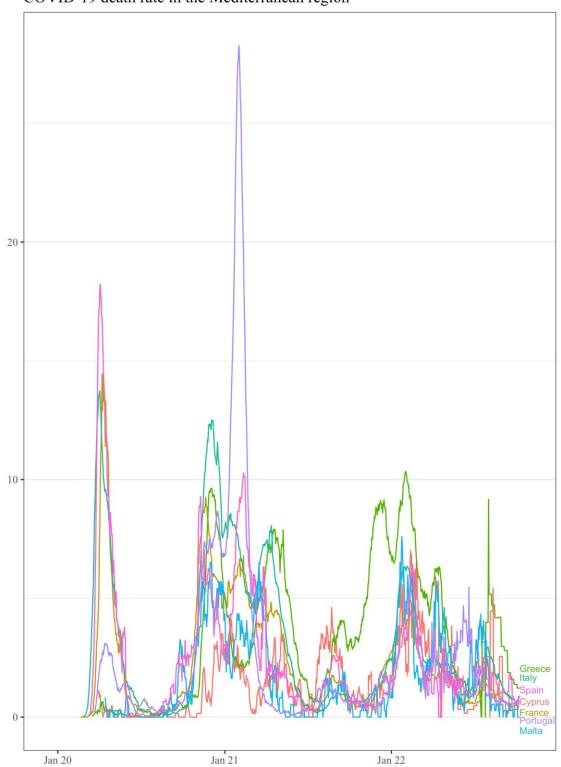
Age-standardised death rate (men)



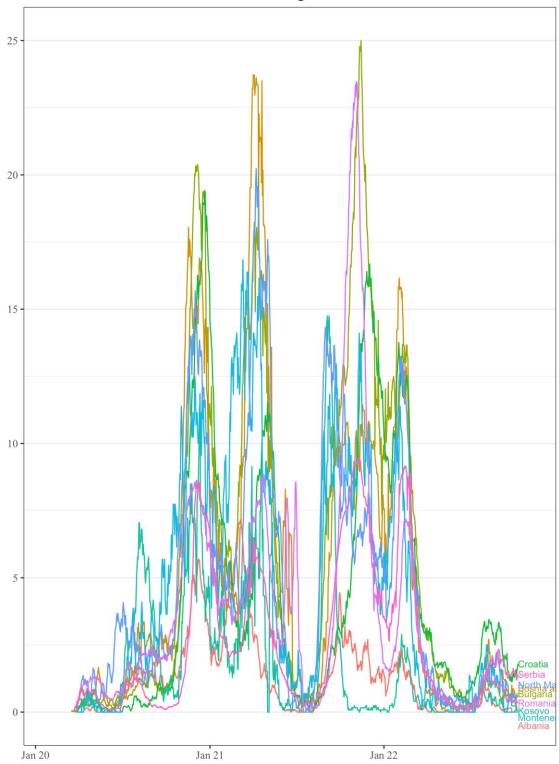
Age-standardised death rate (women)



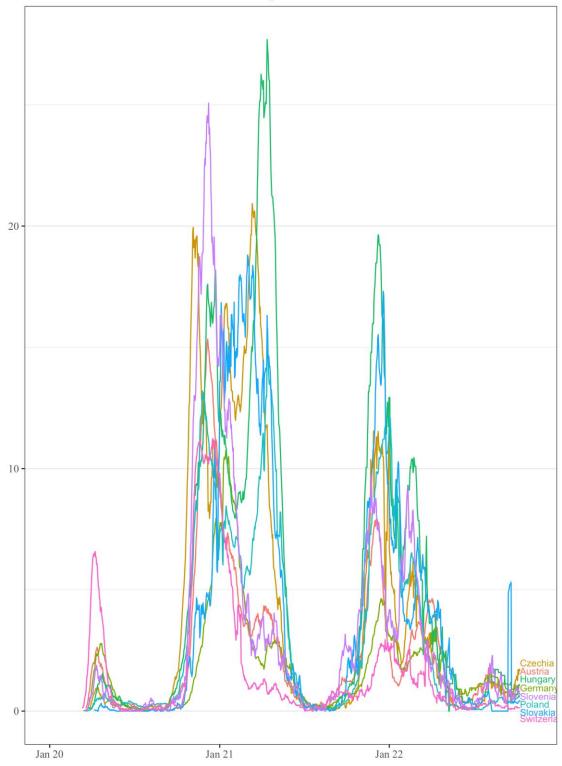
Rolling 7-day average of daily confirmed COVID-19 death rates (per million) in sub-regions of Europe (<u>Source: Our World in Data</u>).



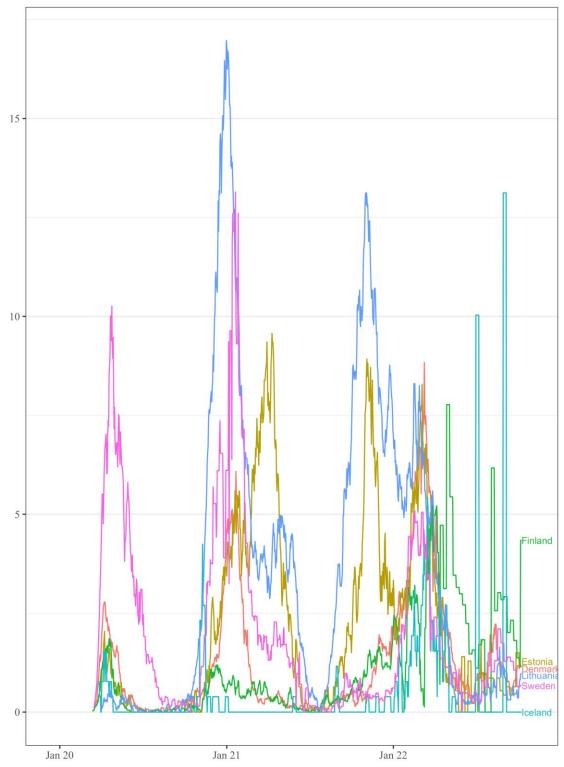
COVID-19 death rate in the Mediterranean region



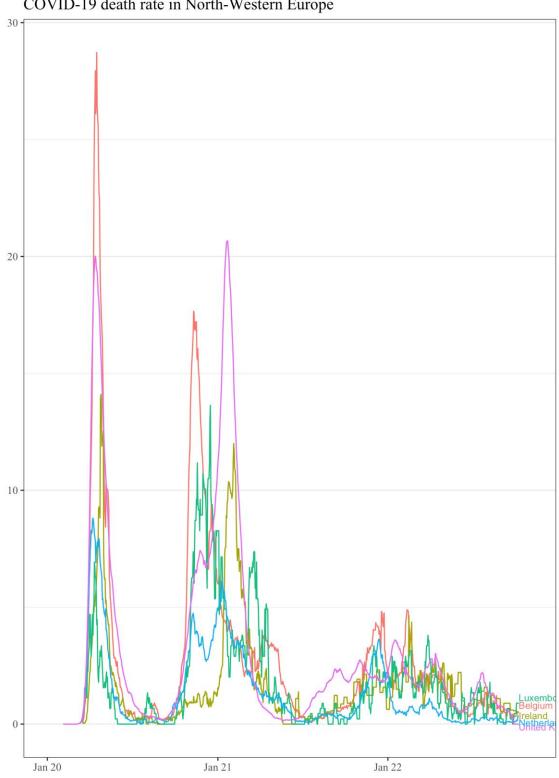
COVID-19 death rate in the South-East region



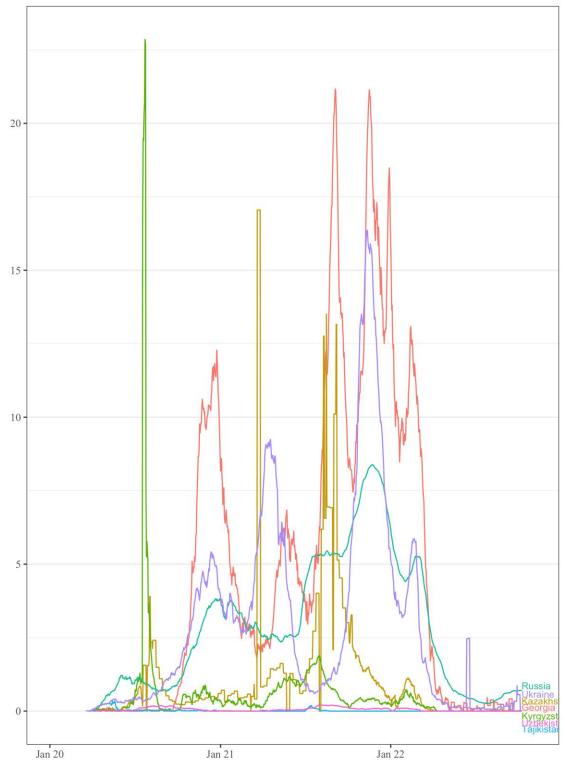
COVID-19 death rate in Central Europe



COVID-19 death rate in Baltics and Nordic Countries



COVID-19 death rate in North-Western Europe



COVID-19 death rate in Central Asia